

## **Greater Dublin Drainage**

# Alternative Sites Assessment and Route Selection Report (Phase 4):

**Final Preferred Site and Routes** 

**Appendix 13** 

**Drawings** 

**June 2013** 





#### **Document control sheet**

P 04 F8

Client: Fingal County Council

Project: Greater Dublin Drainage Job No: 32102900

**Document Title: Drawings** 

		Origin	ated by	Checked by	Reviewe	ed by
ORIGINAL		NAME		NAME	NAME	
ORIGIN	IAL	Michael Nolan		Anna Wrzosek-Duk	Ciaran O'Keeffe	
Approved by		NAME				INITIALS
7,444		David Conneran		As Project Manager I confirm that the above document(s) have been subjected to Jacobs' Check and Review procedure and that I approve them for issue		0.C.
DATE	June 2013		Document status:	Final		

REVISION 1	NAME	NAME	NAME
Approved by	NAME	As Project Manager I confirm document(s) have been sub. Check and Review proced approve them for issue	jected to Jacobs'
DATE	Document	status:	

REVISION	NAME	NAME	NAME
Approved by	NAME	As Project Manager I confirm that document(s) have been subjected Check and Review procedure approve them for issue	to Jacobs'
DATE	Document status		

REVISION	NAME		NAME	NAME	
Approved by	NAME		As Project Manager I confirm that document(s) have been subjected	t the above INITIALS d to Jacobs'	
			Check and Review procedure approve them for issue	and that I	
DATE		Document status			

#### Copyright Jacobs Engineering Ireland Limited. All rights reserved.

No part of this report may be copied or reproduced by any means without prior written permission from Jacobs Engineering Ireland Limited. If you have received this report in error, please destroy all copies in your possession or control and notify Jacobs Engineering Ireland Limited.

This report has been prepared for the exclusive use of the commissioning party and unless otherwise agreed in writing by Jacobs Engineering Ireland Limited, no other party may use, make use of or rely on the contents of this report. No liability is accepted by Jacobs Engineering Ireland Limited for any use of this report, other than for the purposes for which it was originally prepared and provided.

Opinions and information provided in the report are on the basis of Jacobs Engineering Ireland Limited using due skill, care and diligence in the preparation of the same and no warranty is provided as to their accuracy.

It should be noted and it is expressly stated that no independent verification of any of the documents or information supplied to Jacobs Engineering Ireland Limited has been made.





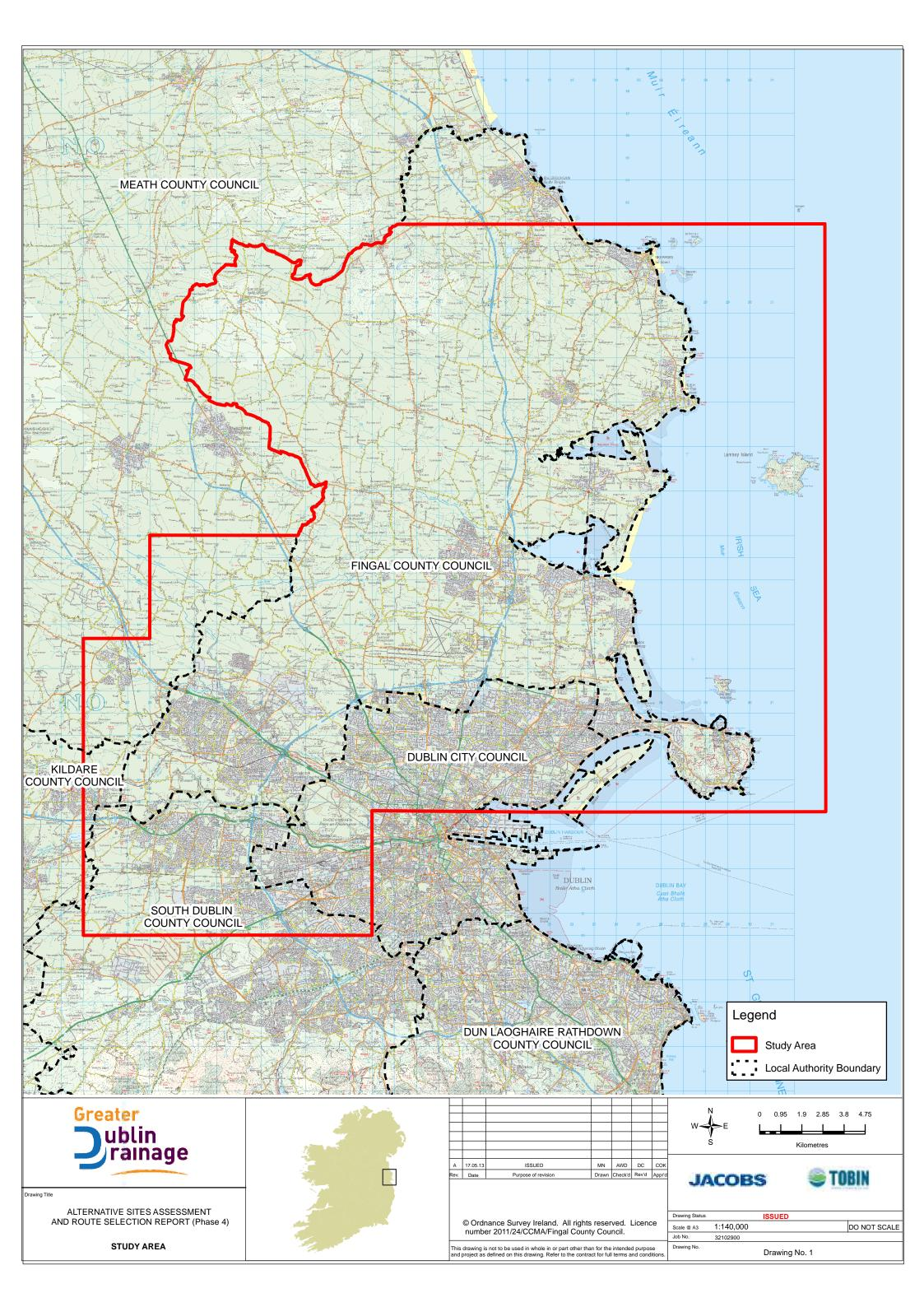


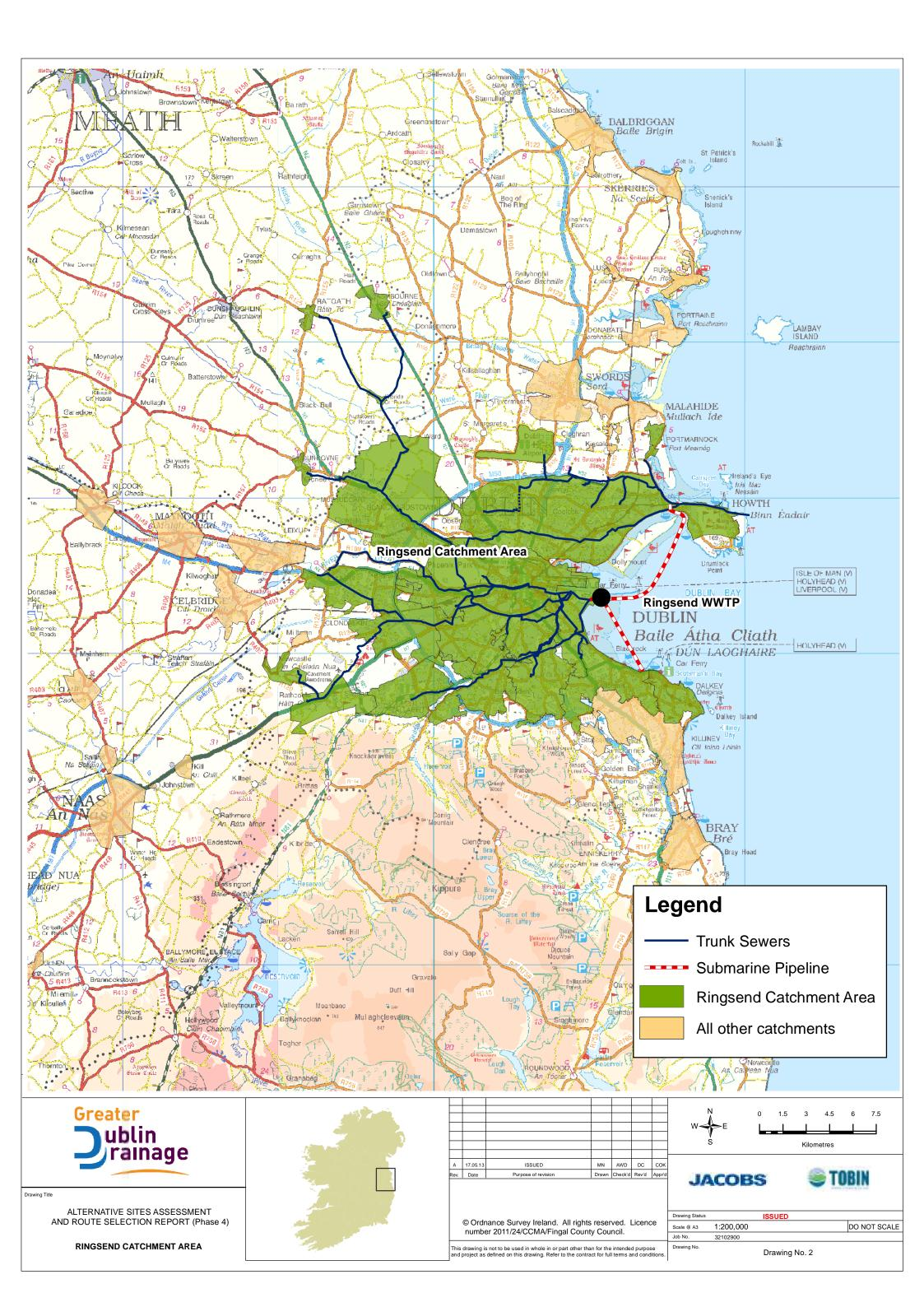
### **Table of Contents**

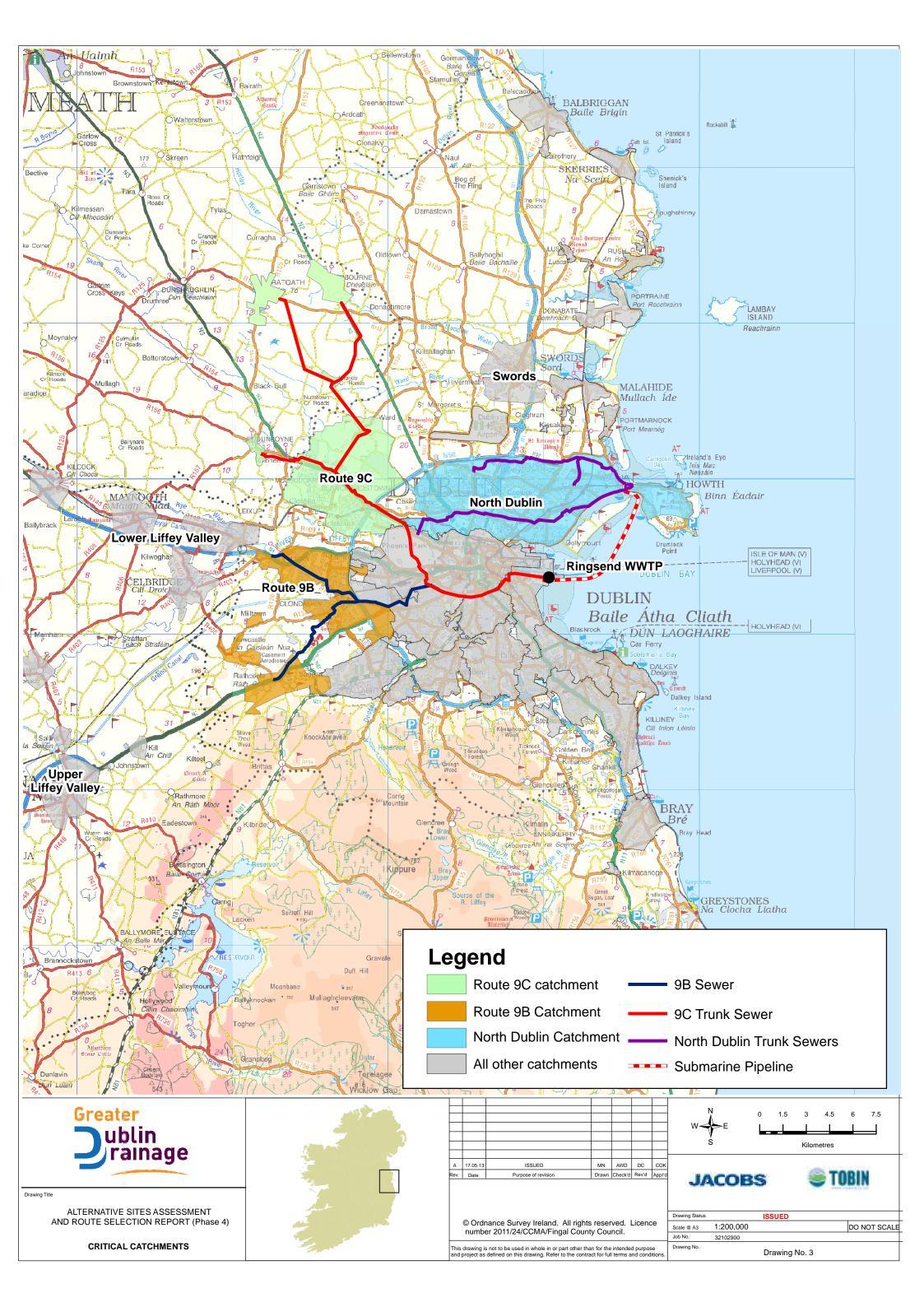
No.	Drawing Number	Drawing Title
1	Drawing No.1	STUDY AREA
2	Drawing No.2	RINGSEND CATCHMENT AREA
3	Drawing No.3	CRITICAL CATCHMENTS
4	Drawing No.4	SECONDARY CATCHMENTS
5	Drawing No.5	INDICATIVE WWTP LAYOUT
6	Drawing No.6	EMERGING PREFERRED SITE OPTIONS
7	Drawing No.6A	ANNSBROOK AND NEWTOWNCORDUFF SITE OPTIONS
8	Drawing No.6B	CLONSHAGH SITE OPTION
9	Drawing No.7	TOPOGRAPHY OF NORTH COUNTY DUBLIN
10	Drawing No.8A	ANNSBROOK EMERGING PREFERRED SITES – CONSTRAINTS
11	Drawing No.8B	ANNSBROOK EMERGING PREFERRED SITE – INDICATIVE LAYOUT
12	Drawing No.8C	ANNSBROOK EMERGING PREFERRED SITE – WWTP INDICATIVE ELEVATIONS
13	Drawing No.9A	CLONSHAGH EMERGING PREFERRED SITE - CONSTRAINTS
14	Drawing No.9B	CLONSHAGH EMERGING PREFERRED SITE – INDICATIVE LAYOUT
15	Drawing No.9C	CLONSHAGH EMERGING PREFERRED SITE – WWTP INDICATIVE ELEVATIONS
16	Drawing No.10A	NEWTOWNCORDUFF EMERGING PREFERRED SITE – CONSTRAINTS
17	Drawing No.10B	NEWTOWNCORDUFF EMERGING PREFERRED SITE – INDICATIVE LAYOUT
18	Drawing No.10C	NEWTOWNCORDUFF EMERGING PREFERRED SITE – WWTP INDICATIVE ELEVATIONS
19	Drawing No.11	DESIGNATED AREAS WITHIN GDD STUDY AREA
20	Drawing No.12	GROUND INVESTIGATION – LOCATION OF TRIAL PITS AND BOREHOLES
21	Drawing No.13A	TRAFFIC AND ACCESS - ANNSBROOK
22	Drawing No.13B	TRAFFIC AND ACCESS - CLONSHAGH
23	Drawing No.13C	TRAFFIC AND ACCESS - NEWTOWNCORDUFF
24	Drawing No.14	CORRIDORS AND LAND ZONING
25	Drawing No.15	FINAL PREFERRED SITE OPTION

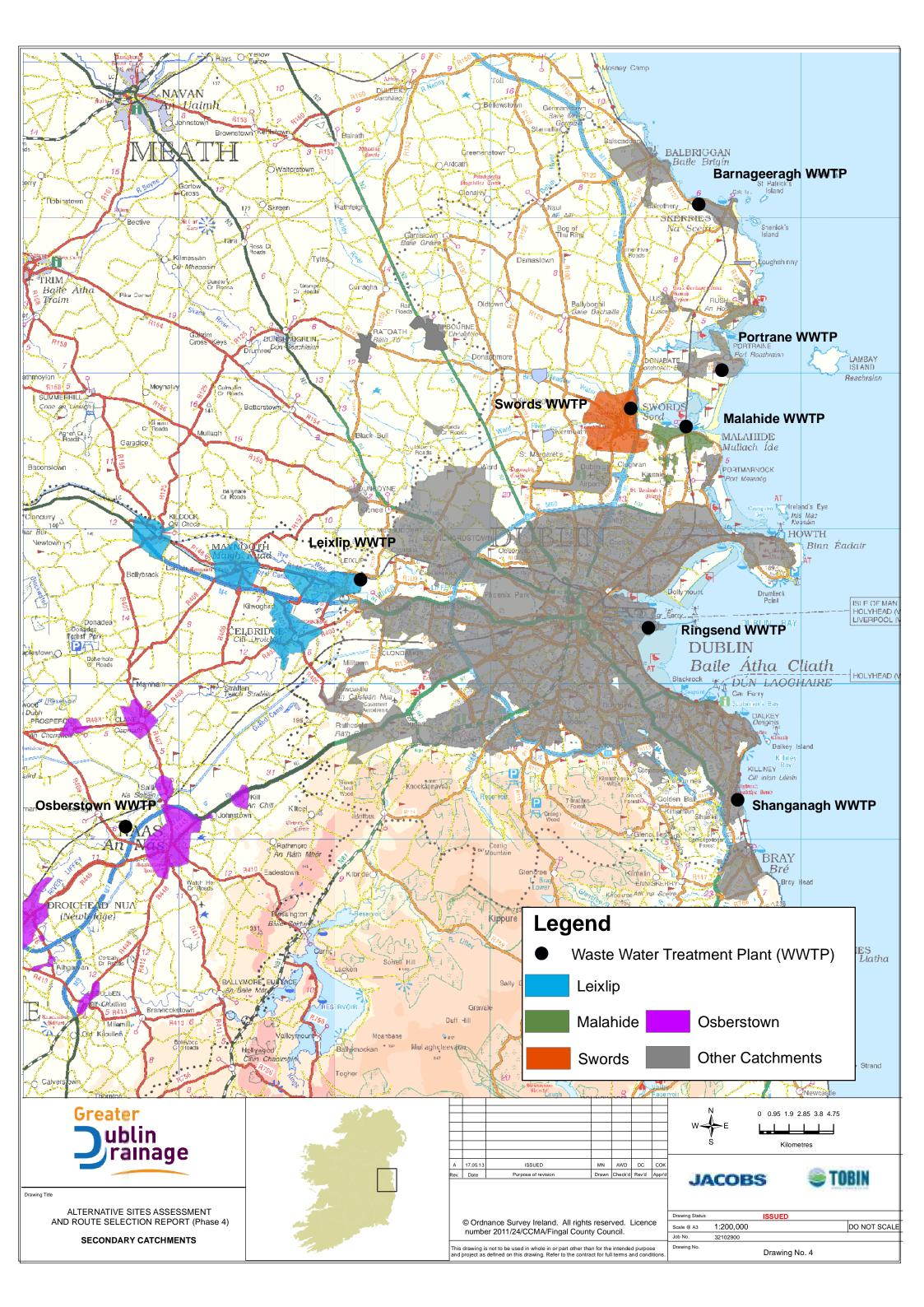


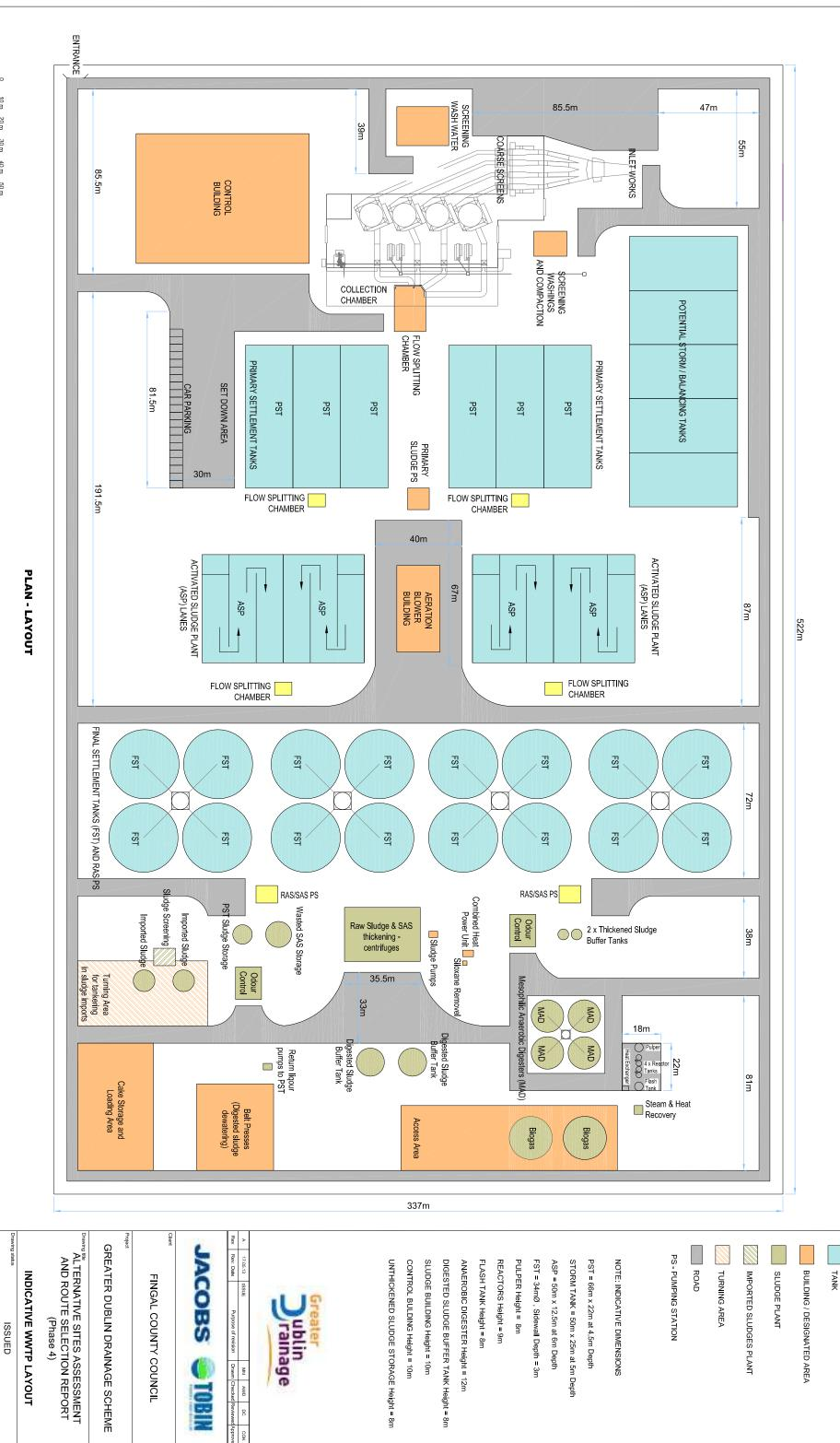












Drawing No. 5

LEGEND:

CHAMBER

This drawing is not to be used in whole or part other than for the intended purposes and project as defined on this drawing. Refer to the contract for full terms and conditions.

NTS @ A3 32102900

DO NOT SCALE

( TOBIN

